SantaFe



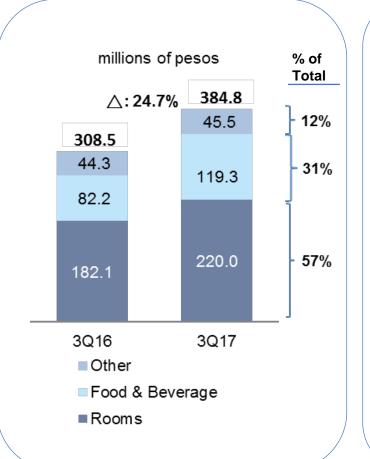








Revenue Growth



Revenue growth drivers:

- Steady growth on all sources of revenues in 3Q17.
- 24.7% Revenue growth in the quarter.
- Room revenue increased 21%; F&B revenue 45% and other revenue from hotels 2.8%.



Hilton Garden Inn Monterrey Aeropuerto



Krystal Urban Guadalajara





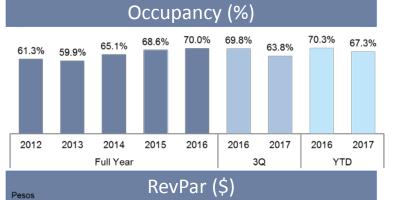








Operational Performance (Total Hotels in Operation)



YTD17 vs YTD16: (3.0 pt) decrease



YTD17 vs YTD16: 1.9% growth



YTD17 vs YTD16: 6.5% growth



Krystal Grand Suites



Krystal Grand Insurgentes













EBITDA Performance



 12% EBITDA growth in 3Q17, driven by top line growth.



 20% EBITDA growth in 3Q17, driven by top line growth.



Krystal Grand Los Cabos



Krystal Grand Nuevo Vallarta













Financial Debt

Figures in thousand Mexican Pesos	Denominated in (currency):			
Debt*	Pesos	Dollars	Total	
Short Term	33,549	99,972	133,521	
Long Term	248,559	1,071,572	1,320,131	
Total	282,108	1,171,544	1,453,652	
% Total	19.4%	80.6%	100.0%	
Average rate of financial liabilities	10.42%	4.44%	5.60%	
Cash and equivalents	86,825	510,944	597,770	
Restricted cash	9,501	55,254	64,755	
Cash and equivalents**	96,326	566,199	662,525	
Net Debt	185,782	605,345	791,127	
Net Debt / LTM EBITDA (as of September 30, 20	017)		1.6x	

^{*}Includes accrued interests and effect of financial instruments related to financial debt.

- Peso appreciation in 3Q17 was of 6.2% and had a negative impact in Net financing cost; short in US dollars is approximately U\$\$33 million or Ps. 605.3 million.
- Net Debt for 3Q17 was Ps. **791.1** million, which represents Net Debt/ LTM EBITDA of **1.6x**.



Hilton Guadalajara













^{**}Includes restricted cash related to bank debt.

Krystal Grand Suites (Mexico City)

- 50% ownership
- Gran Turismo category suites
- Operating since September
- Investment per room was ~170 thousand dollars considering the product is oversized and includes kitchenet.



















Krystal Grand Punta Cancún Expansión – Altitude Tower

- 100 Gran Turismo category Suites
- 34% increase in room inventory
- The hotel has a 50% higher ADR than our portfolio
- Investment per room was ~115 thousand dollars (Does not include pre-exiting property and common area costs)



















2017 Updated Guidance

Yesterday we updated our guidance due to the following:

HOTEL 2017 Updated Guidance

Figures in millions of Mexican Pesos	2017e	2016	\$ Var.	% Var.
Total Revenue	1,550	1,221	329	26.9
EBITDA	530	426	104	24.4
EBITDA Margin (%)	34.2%	34.9%	(0.7)	(0.7)

- External Factors
 - Average exchange rate of US Dollar/Mexican Peso from 20.5 to 19.0
 - Hurricanes and bad weather (Los Cabos, Vallarta and Cancun among others)
 - Meteorological phenomena that impacted the US and generated cancelations
 - Earthquake in Mexico that generated tourism slowdown in the country
 - We did not have a long weekend for Mexican Independence Day
 - US Travel Warning
- Internal Factors
 - Delay of the opening of the Krystal Grand Los Cabos from February to May







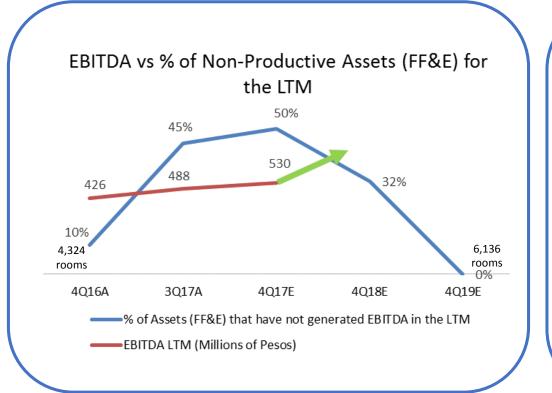






Non-Productive Assets

 45% of our Fixed Furniture and Equipment have not generated EBITDA in the last twelve months which will drive important Revenue and EBITDA growth in 2018 and 2019



Assets that have not generated EBITDA for the last twelve months:

Hotel	# keys
KG Los Cabos (Feb'17)	454
KG Nuevo Vallarta (Feb'17)	479
KG Suites (Sep'17)	150
Exp KG Cancún (Sep'17)	100
Exp Hilton Vallarta (4Q17)	192
KG Insurgentes (4Q18)	250
Total	1,625













Q&A Session

Maximilian Zimmermann Investor Relations Director <u>mzimmermann@gsf-hotels.com</u> +52 (55) 5261-0800

Enrique Martínez Guerrero CFO

emartinez@gsf-hotels.com

Visit our website: www.gsf-hotels.com



Krystal Urban Aeropuerto Ciudad de Mexico



Krystal Beach Acapulco



Hilton Garden Inn Monterrey



Krystal Resort Cancun











